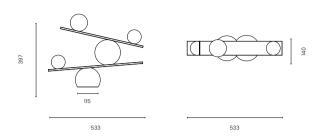
# TECHNICAL SPECIFICATIONS



#### Balance Table Lamp (2016) P. 18

Victor Castanera (Spain)

Description: Table lamp in steel with two opal glass. Glossy black paint (Black) and PVD coated brass and chrome. With interchangeable multi wall plug adapter for multi-country use.


Environment: Indoor Watt: 5,5W (3,5W + 2W)

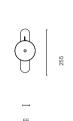
Measurements: 397 mm (H), 533 mm (L), 140 mm (W)

Cord: 180 cm

LED info\*: Custom LED (included and replaceable) CCT 2700K, dimmable, CRI 90, 50.000h







## Arch Single Pendant (2024) P. 49

Johan Lindsten (Sweden), Markus Johansson (Sweden)

Description: Pendant lamp in steel, bent and welded by hand. Each pillar is equipped with GUIO sockets. The lamp suspension details are in chrome finish, as well as the ceiling canopy Suspension wires are adjustable with a griplock® and power cable in transparent cover.

Environment: Indoor Watt: max 2 x 20W (LED)

Measurements: 200 mm (H), 255 mm (L), 55mm (w)

Cord: 300 cm Fitting: GU10 (PAR16 Light bulb not included) Colors: White MJAR2001S Black MJAR2003.S

Colors:

Black

Brass

VCBV1003

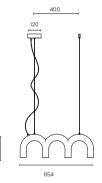
VCBA1010

Chrome VCRAIOII

MJAR2006.S Blue Nude MJAR2008.S

Custom MJAR20.SXX





200



#### Arch Triplette Pendant (2024) P. 48

Johan Lindsten (Sweden), Markus Johansson (Sweden)

Description: Pendant lamp in steel, bent and welded by hand. Each four pillars are equipped with a GU10 socket. Suspension fittings are in chrome finish, as well as the ceiling canopy. Suspension wires are adjustable with an griplock® and power cable in transparent cover.

Environment: Indoor Watt: max 4 x 20W (LED) Measurements: 200 mm (H), 654 mm (L), 55 mm

Cord: 300 cm

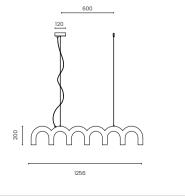
Fitting: GU10 (PAR16 Light bulb not included)

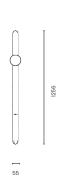
Colors: White MJAR2001.T Black MJAR2003.T

> MJAR2006.7 Rlue Nude MJAR2008.T

Custom MJAR20.TXX







#### Arch Straight Pendant (2021) P. 45

Johan Lindsten (Sweden), Markus Johansson (Sweden)

Description: Pendant lamp in steel, bent and welded by hand. Each seven pillars equipped with GU10 sockets. The lamp suspension details are in chrome finish, as well as the ceiling canopy. Suspension wires are adjustable with a griplock® and power cable in transparent cover.

Environment: Indoor Watt: max 7 x 20W (LED) Measurements: 200 mm (H), 1256 mm (L), 55mm (W)

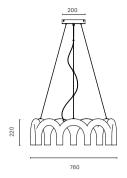
Cord: 300 cm Fitting: GU10 (PAR16 Light bulb not included) Colors: White MJAR2001 Black M.IAR2003

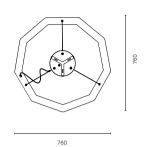
Blue MJAR2006

Nude MJAR2008









#### Arch Circle 760 (2023) P. 50

Johan Lindsten (Sweden), Markus Johansson (Sweden)

Description: Circle pendant lamp in steel, bent and welded by hand. Each nine pillars are equipped with a GUIO socket. Suspension fittings are in chrome finish, as well as the ceiling canopy. Suspension wires are adjustable with an griplock® and power cable in transparent cover.

Environment: Indoor Watt: max 9 x20 W (LED) Measurements: 220 mm (H), 760 mm (Ø) Cord: 300 cm Fitting: GUIO (PAR16 Light bulb not included) Black MJAR2003.C1

Blue MJAR2006.C1

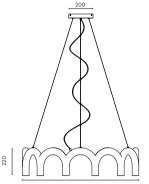
Nude MJAR2008.C1

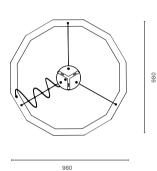
Colors: White

Custom MJAR20.C1.XX

MJAR2001.C1

C € [P]





#### Arch Circle 980 (2024) P. 52

Johan Lindsten (Sweden), Markus Johansson (Sweden)

Description: Pendant lamp in steel, bent and welded by hand. Each eleven pillars are equipped with a GUIO socket. Suspension fittings are in chrome finish, as well as the ceiling canopy. Suspension wires are adjustable with an griplock® and power cable in transparent cover.

Environment: Indoor Watt: max 12 x 20W (LED) Measurements: 220 mm (H), 980 mm (Ø) Cord: 300 cm Fitting: GU10 (PAR16 Light bulb not included) Colors: White MJAR2001.C2


Black MJAR2003.C2
Blue MJAR2006.C2

Nude MJAR2008.C2
Custom MJAR20.C2.XX

...







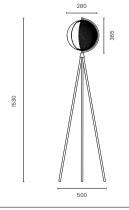
# Mondo Pendant (2018) P. 67

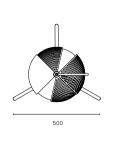
Antonio Facco (Italy)

Description: Steel and opal glass. Pendant lamp with four metal shades, mounted in pairs. Allows the beholder to interact with the lamp.

Environment: Indoor Watt: Max 40w Measurements: 365 mm (H), 280 mm (Ø) Cord: 300cm Fitting: E27 (Light bulb not included) Colors: Black AFMO2003







#### Mondo Floor (2018) P. 62

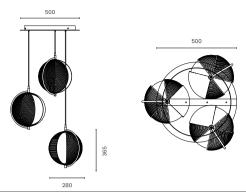
Antonio Facco (Italy)

Description: Floor lamp with four metal shades, mounted in pairs. Allows the beholder to interact with the lamp. Cable with on-off switch.

Environment: Indoor Watt: Max 40w Measurements: 365 mm (H), 280 mm (Ø) (Shade/glass) 1530 mm (H), 500 mm (Ø (Height/base) Cord: 180cm Fitting: E27 (Light bulb not included) Cable dimmer switch. Colors: Black AFM03003

( E [P ]





# Mondo Triplette (2018) P. 66

Antonio Facco (Italy)

Description: Configuration of three Mondo pendants. The movable shades allow the beholder to interact with the lamp. Finished with matt Black paint.

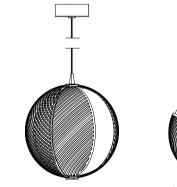
Environment: Indoor Watt: Max 3 x 40 W Cord: 300cm

Measurements: Each lamp: 365 mm (H), 280

 $mm(\emptyset)$ 

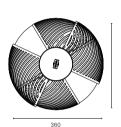
Canopy: 500 mm (Ø), 38 mm (H) Fitting: E27 (Light bulb not included) Colors: Black AFMO2003.X3





360

400



# Mondo Large Pendant (2018) P. 59

Antonio Facco (Italy)

Description: Steel and opal glass. Pendant lamp with four metal shades, mounted in pairs. Allows the beholder to interact with

Environment: Indoor

Watt: 10W

Measurements: 400 mm (H), 360mm (Ø)

Cord: 300cm

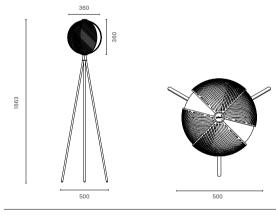
LED info\*: 10W, output 750Im, CCT 3000K, CRI 90, SDCM 3, L80>50.000h, Driver: Phase cut dimmable, 110/230V.

Colors: Black AFMO2003.V2

Custom AFMO20XX.V2







#### Mondo Large Floor (2018) P. 60

Antonio Facco (Italy)

Description: Floor lamp with four metal shades, mounted in pairs. Allows the beholder to interact with the lamp. Cable with dimmer switch.

Environment: Indoor

Watt: 9W

Measurements: 360 mm (H), 360 mm (Ø) Leg height 1530 mm (H), 500 mm (Ø)

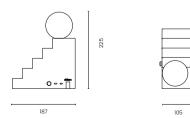
Cord: 180cm

10W, output 750lm, CCT 3000K, CRI 90, SDCM 3, L80>50.000h, Wall plug adaptor with cable dimmer siwtch

Colors: Black AFMO3003.V2

Custom AFMO20XX.V2





# Stair Table (2022) P. 33

Notchi Architects (Sweden)

Description: Table lamp in steel and opal glass sphere equipped with G9 socket and rotary dim-mer switch. The lamp also features with 2 x USB C charging ports.

Environment: Indoor

Watt: Max 3 W (LED)

Measurements: 225 mm (H), 187 mm (L), 105 mm

(w)

Cord: 300 cm

Fitting: G9 (Light bulb not included, use a dimmable light bulb.)

Futures: 2 x output USB-C charging port Charging all Android phones, iPhone up to 14.


NAST1003 Colors: Black

Yellow NAST1005

NASTI007 Red

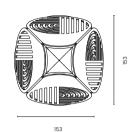








475



#### Notic Table Lamp (2019) P. 81

Notchi (Sweden)

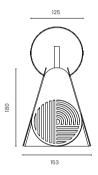
Description: Table lamp in patterned steel and casted opal glass. Complex geometry, textile cord.

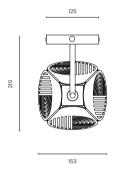
Environment: Indoor Watt: Max 25 W Measurements: 475 mm (H), 153 mm (W), 153 mm (D) Cord: 2100 mm Fitting: G9 (Light bulb not included) Colors: Black BSNO1003

Colors: Black BSNO4003

Colors: Black BSNO2003







#### Notic Wall (2019) P. 79

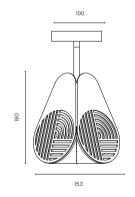
Notchi (Sweden)

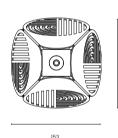
Description: Wall lamp in patterned steel and casted opal glass. Complex geometry, textile cord.

Environment: Indoor Watt: Max 25 W Measurements: 180 mm (H), 153 mm (W), 153 mm (D), 210 mm (From wall to edge of the shade) Fitting: G9 (Light bulb not included)









# Notic Ceiling (2019) P. 80

Notchi (Sweden)

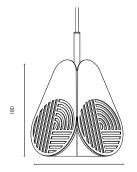
Description: Celing lamp in patterned steel and casted opal glass. Complex geometry, textile cord.

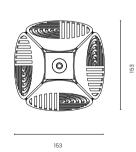
Environment: Indoor Watt: Max 25 W Measurements: 180 mm (H), 153 mm (W), 153

mm (D) Cord: 300 cm Fitting: G9 (Light bulb not included)



C € [P]





#### Notic Pendant (2019) P. 80

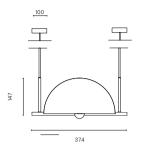
Notchi (Sweden)

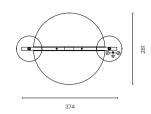
Description: Pendant lamp in patterned steel and casted opal glass. Complex geometry, textile cord.

Colors: Black BSNO2003

Environment: Indoor Watt: Max 25 W Measurements: 180 mm (H), 153 mm (W), 153 mm (D) Cord: 300 cm Fitting: G9 (Light bulb not included)







## Trapeze Pendant (2018) P. 69

Jette Scheib (Germany)

Description: Steel with acrylic diffuser. Pendant lamp providing light in two different directions. Rotate each shade individual. Ceiling cup with fabric cable (1 electric terminal block)

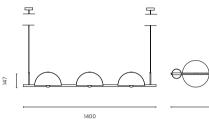
Environment: Indoor Watt: Max 2 x 20 W Measurements: 374mm (H), 281 mm (W), 147 mm (H) Cord: 300cm

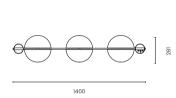
Fitting: 2 x E14 (Light bulb not included)

Colors: Black JSTR2003

Colors: Black JSTR2003.X3







#### Trapeze Triplette (2018) P. 70

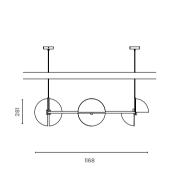
Jette Scheib (Germany)

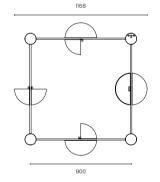
Description: Steel with acrylic diffuser. Pendant lamp providing light in six directions. Rotate each shade individual. Ceiling cups with fabric cable (1 electric terminal block).

Environment: Indoor Watt: Max 6 x 20 w Measurements: 1400 mm (L) x 281 mm (W) x 147 mm (H) Cord: 300cm Fitting: 6 x E14 (Light bulb not included)









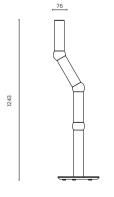
# Trapeze Quartette (2018) P. 73

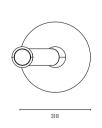
Jette Scheib (Germany)

Description: Steel with acrylic diffuser. Pendant lamp Colors: Black JSTR2003.X4 providing light in eight directions. Rotate each shade individual. Ceiling cups with fabric cable (1 electric terminal block).

Environment: Indoor Watt: Max 8 x 20 w Measurements: 900 mm tube. 1168mm total lenght x 281 mm (H) Cord: 300cm Fitting: 8 x E14 (Light bulb not included)







#### Lightbone Floor lamp (2023) P. 13

FÄRG & BLANCHE (Sweden/France)

Description: Floor lamp in solid oak wook, opal glass as connections, recessed solid brass plate on top as a rotating dimmer switch. The color version are made with linseedoil.

Environment: Indoor Watt: Max 3 x 3 w Measurements: 1243 mm (H) x 318 mm (Ø Base), 76 mm (Ø Pipe) Cord: 180cm LED info:\* LED 3 x 3W, 750 Im, CCT 2700K, SDCM 3, CRI 90, L90>50.000h, rotary dimmer switch.

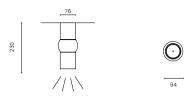
Colors: Blue oak FBLI3006

> Black oak FBLI3003

Natural oak FBLI3013







# Lightbone Small Ceiling lamp (2023) P. 21

FÄRG & BLANCHE (Sweden/France)

Description: Ceiling lamp in solid oak wook, opal glass as a connection for ambient light, downlight with reflector for direct light. The

color versions are made with linseedoil. Environment: Indoor

Measurements: 230 mm (H) x 94 mm (Ø) Cord: 300cm LED info\*: 10W Downlight 1000 lm, 3W opal glass 250 lm, CCT 2700K, CRI 90, SDCM 3, L80>50.000h.

Beam angle: 36°

Driver: Phase cut dimmable

Colors: Black oak FBLI2003.S



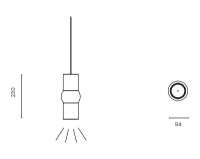
FRI 12006 S Blue oak



Natural oak FBL12013.S







## Lightbone Small Pendant lamp (2023) P. 19

FÄRG & BLANCHE (Sweden/France)

Description: Pendant lamp in solid oak wook opal glass as a connection for ambient light, downlight with reflector for direct light. The color versions are made with linseedoil.

Environment: Indoor

Measurements: 230 mm (H) x 94 mm (Ø),

Cord: 300cm

LED info\*: 10W Downlight 1000 lm, 3W opal glass 250 lm, CCT 2700K, CRI 90, SDCM 3, 180>50.000h.

Beam angle: 36°

Driver: Phase cut dimmable

Colors: Black oak FBI12003.S

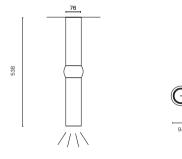
Blue oak











# Lightbone Medium Ceiling lamp (2023) P. 18

FÄRG & BLANCHE (Sweden/France)

Description: Ceiling lamp in solid oak wook, opal glass as a connection for ambient light, downlight with reflector for direct light. The color versions are made with linseedoil.

Environment: Indoor

Measurements: 538 mm (H) x 94 mm (Ø),

Cord: 300cm

LED info\*: 10W Downlight 1000 lm, 3W opal glass 250 lm, CCT 2700K, CRI 90, SDCM 3,

L80>50.000h.

Beam angle: 36°

Driver: Phase cut dimmable

Colors: Black oak

Blue oak

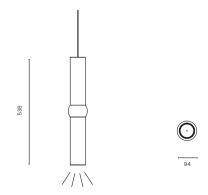
FBLI2003.M



Natural oak FBLI2013.M







# Lightbone Medium Pendant lamp (2023) P. 18

FÄRG & BLANCHE (Sweden/France)

Description: Pendant lamp in solid oak wook, opal glass as a connection for ambient light, downlight with reflector for direct light. The color versions are made with linseedoil.

Environment: Indoor Measurements: 538 mm (H) x 94 mm (Ø), Cord: 300cm

LED info\*: 10W Downlight 1000 lm, 3W opal glass 250 lm, CCT 2700K, CRI 90, SDCM 3, L80>50.000h.

Beam angle: 36°

Driver: Phase cut dimmable

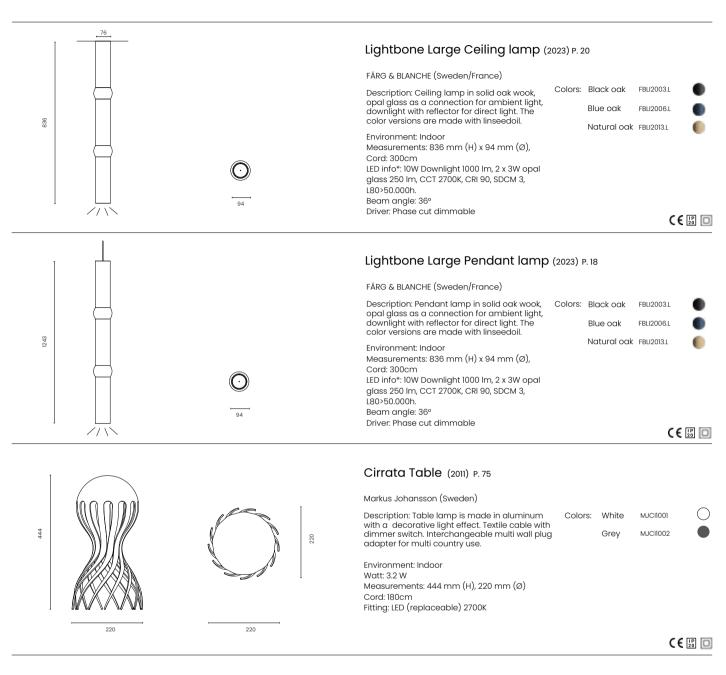
Colors: Black oak FBLI2003.M

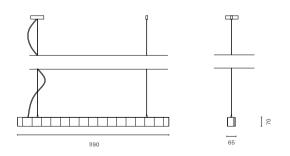












# Superwave Pendant (2024) P. 27

Notchi Architects (Sweden)

Description: Pendant lamp in wave shape body Colors: White and anti glare louvres. Downlight and uplight with suspension steel wire griplock® and

transparent cable. Integrated driver. Environment: Indoor

Watt: 46 W Measurements: 1190 mm (L), 70 mm (H), 65 mm (W) LED info\*: 102lm/W, 3289lm uplight, lm, 1410lm downlight, CCT 3000K, CRI 90, SDCM 3, L90>100.000h. DALI / Pushdim.



NASW2001

NASW20.XX

Custom

**(€** [P □



#### Superwave mid-connection (2025) P. 31

Notchi Architects (Sweden)

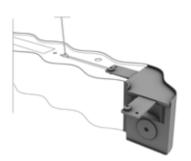
Description: Fitting for mid-section connection. Continuous fitting for straight line.

Environment: Indoor Fitting: Mid section connection Colors: White NASW2001.MD

Custom NASW20.MD.XX







# Superwave 90° corner (2025) P. 31

Notchi Architects (Sweden)

Description: Fitting for cornering 90degrees left or right turns.

Environment: Indoor Fitting: 90 degree angle left and right Colors: White NASW2001.C90

Custom NASW20.C90.XX









# Inside 2.0 Single (2017) P. 85

Morten & Jonas (Norway)

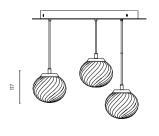
dimmable

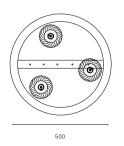
Description: The pendant consist with a twisted glass. Metal parts in black. The light diffuses and spread a gentle wave pattern.

Environment: Indoor Watt: Max 5W Measurements: 117 mm (H) 110 mm (Ø) Cord: 300cm LED info\*: 10W, output 1004Im, CCT 3000K, CRI 90, SDCM 3, L80>50.000h, Driver: Phase cut

Colors: Black MJIN2000







# Inside 2.0 Triplette (2017) P. 86

Morten & Jonas (Norway)

Description: The pendant consist with a twisted glass. The light diffuses and spread a gentle wave pattern. Ceiling canopy pre set positions for tripple hanging.

Environment: Indoor Watt: Max 3 x 5 W Measurements: 117 mm (H) x 110 mm (Ø) Cord: 300 cm LED info\*: 3x10 W, Im output 1004lm, CCT 3000K, CRI 90, SDCM 3, L80>50.000h, Driver: Phase cut dimmable

Colors: Black MJIN2000.X3



